

Amino acids: knowledge check

1.1 Amino acids contain two different functional groups. The image below shows the general structural formula of an amino acid.

Circle the two functional groups on the diagram above and choose words from the list below to name them.

hydroxyl group carboxylic acid group amine group alkene group ester group amide group

1.2 The images show the structure of two amino acids – glycine and alanine.

$$\begin{array}{c|c} H & CH_3 \\ \hline \\ H_2N & C & COOH \\ \hline \\ H & H \end{array}$$

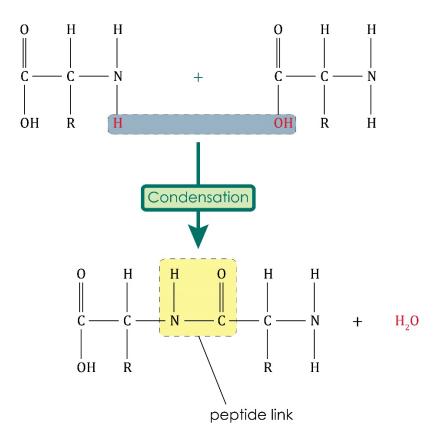
Use these images, along with the image shown in **question 1.1**, to match each of the sentences with their correct endings.

(a) The 'R' in the general structure represents a (b) All amino acids have the same general structure but (c) The acidic functional group of the amino acid is the (d) The NH ₂ group of the amino acid is (e) The 'R' in glycine represents the (f) The 'R' in alanine represents the			
structure but (c) The acidic functional group of the amino acid is the (d) The NH ₂ group of the amino acid is (e) The 'R' in glycine represents the	(a)	The 'R' in the general structure represents a	•••
(d) The NH ₂ group of the amino acid is (e) The 'R' in glycine represents the	(b)		
(e) The 'R' in glycine represents the	(c)	The acidic functional group of the amino acid is the	
	(d)	The NH_2 group of the amino acid is	
(f) The 'R' in alanine represents the	(e)	The 'R' in glycine represents the	
	(f)	The 'R' in alanine represents the	•••

COOH group.		
H atom.		
CH ₃ group.		
side group.		
basic.		
different side groups.		



1.3 The diagram shows the polymerisation reaction that occurs when two amino acids join together.

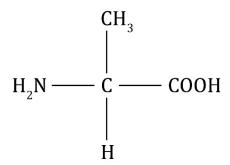


Using the diagram, choose the correct word from those provided to complete the sentences describing this reaction. Not all words will be used.

	proteins	ester	peptio	de	hydrogen	ni ni	rogen	
	carboxylic acid		addition condensation		sation	monomers		
	oxyg	jen v	water	polymo	ers h	nydroxyl		
Proteins, o	or polypeptic	les, are bi	ological _		I	oroduce	d when mo	any
amino ac	cid	j	oin togeth	ner in a _			polymerisa	ıtion
reaction.								
A molecu	ule of		_ is also p	roduced	in the red	action.		
Different (amino acids	make diff	erent		·			
The link b	etween two	amino ac	d monom	ers is a _			ink where	the
carbon a	tom of the _		gr	oup joins	with the			aton
of the am	nine aroup							

Amino acids: test myself

- **2.1** Which statement is correct? Circle the correct answer.
 - A Amino acid have only acidic properties.
 - **B** Amino acid have only basic properties.
 - **C** Amino acids have both acidic and basic properties.
 - **D** Amino acids have neither acidic nor basic properties.
- **2.2** Which statement is correct? Circle the correct answer.
 - A All proteins have COOH groups.
 - **B** All proteins have NH_2 groups.
 - **C** All proteins have OH groups.
 - **D** All proteins have peptide links.
- **2.3** The image shows the amino acid alanine.



What is alanine's structural formula?

Hint: Remember, the structural formula describes the order in which the atoms are arranged in the molecule.

2.4 What is produced when amino acids polymerise?

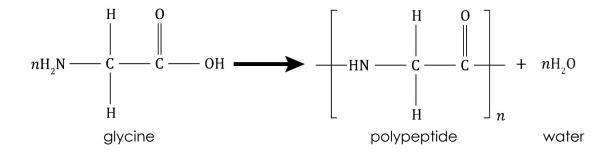
STUDENT SHEET



2.5 Why is the polymerisation of amino acids described as a condensation reaction?

Hint: Think about the meaning of the term condensation.

2.6 The equation represents the polymerisation of an amino acid.



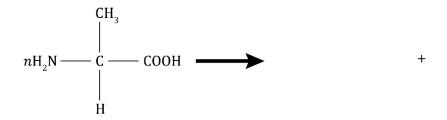
What does 'n' represent?

2.7 Draw the repeating unit in question 2.6.

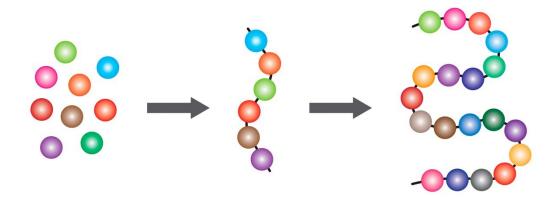


Amino acids: feeling confident?

3.1 (a) Complete the equation to represent the polymerisation of alanine.



- (b) Label the monomer and the repeating unit.
- **3.2** The image represents the polymerisation of amino acids to form a protein.



Complete the table describing the image:

Part of image	What does it represent?
individual spheres	
different shaded spheres	
the chain of six spheres	
the twisted chain of spheres	
the lines connecting the spheres	



Amino acids: what do I understand?

Think about your answers and confidence level for each mini-topic. Decide whether you understand it well, are unsure or need more help. Tick the appropriate column.

Mini-topic	l understand this well	I think I understand this	I need more help
I can describe the general structure of amino acids.			
I can interpret the structure of glycine and alanine.			
I can describe the polymerisation of amino acids to form polypeptides and proteins.			
I can use equations to represent the polymerisation of amino acids.			
Feeling confident? topics	I understand this well	I think I understand this	I need more help
I can complete equations to represent the polymerisation of amino acids.			
I can understand diagrams that explain protein formation.			